
Lady Gaga: Augmented Reality Experience

4 February 2011





To get to The Monster Ball, follow the Glitter Way...

In advance of the televised concert, magazines will announce the companion online experience and provided a cut-out wristband* which grants you access to the event.

In order for the Augmented Reality experience to work there needs to be some kind of unique marker which the engine can recognize and then begin the experience. In most cases this marker is printed on a blank sheet of paper or some kind of flat card. We love the idea of providing something wearable, like a glitter cuff. We will have to make sure the design of the wristband allows the mark to be flat and that the user assembles it in the correct manner to ensure maximum success.

the barbarian group

Thursday, February 3, 2011

Follow the Glitter Way: Treatment

Opening

Our scene unfolds out of the wristband and the landscape is revealed. A glitter pathway leads to a door in the distance, and along the way there are magical objects which unlock exclusive content pieces.

Welcome

Lady Gaga greets you and welcomes you to The Monster Ball: "How do we get to the ball? Why, simply follow the Glitter Way!" She then turns around you are suddenly in her place, walking down the glittery path. (This is the first action shot we'd need from her.)

Down the Way

A few seconds of motion down the path to acclimate you.

3

Object #1: Emma

Once you reach Emma, the crystal keytar, you are prompted to show your wristband. This unlocks the first piece of exclusive content.

the barbarian group

Follow the Glitter Way: Treatment

Object #2: Dance Sceptre

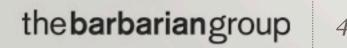
Our second object is Gaga's Sceptre. Again, you will be prompted to show your wristband to unlock another exclusive content piece.

Object #3: Kiss

When you get to her words rendered in bright pink neon you will be prompted to blow her a kiss. When you do, a third content piece is unlocked.

Grand Finale


At the end of path you will be directed through the doorway and greeted with the last and final gift, an exclusive video from Lady Gaga.

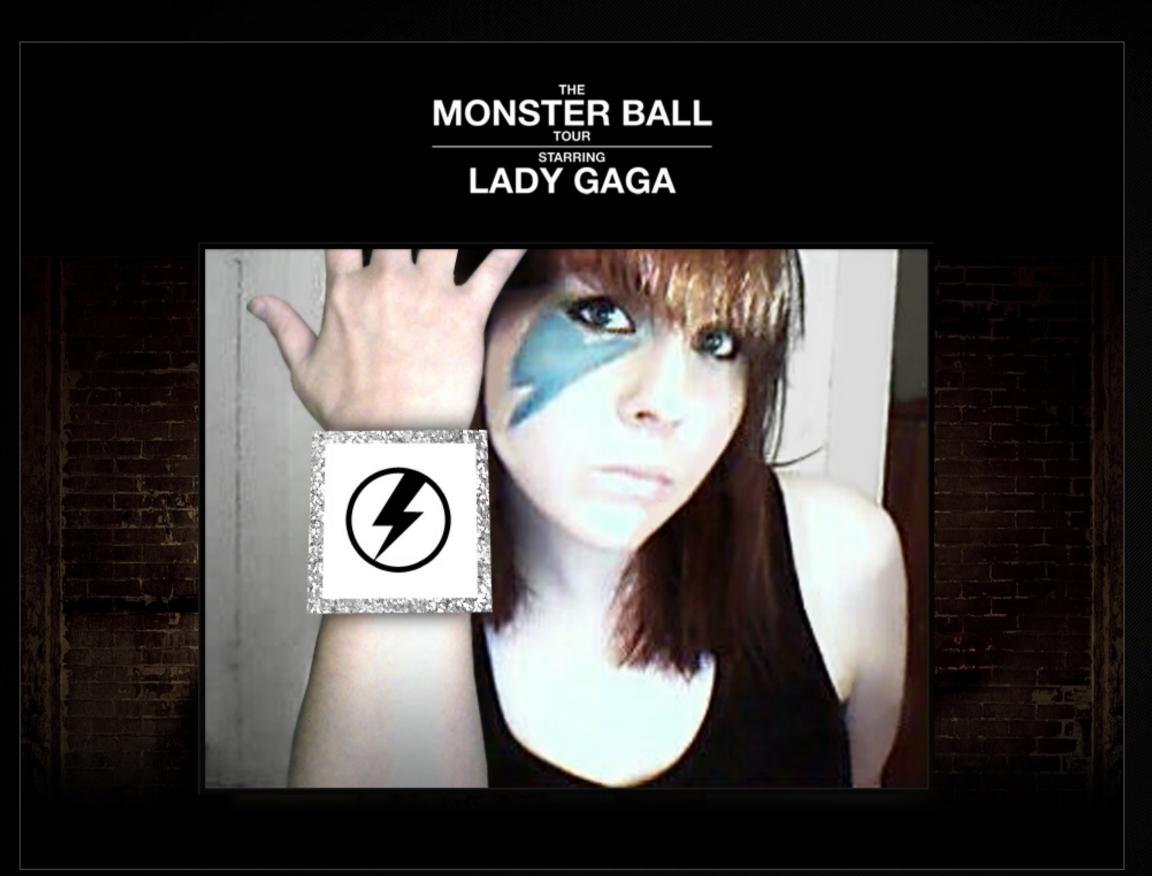


Here's how it can look

the barbarian group 5

Thursday, February 3, 2011



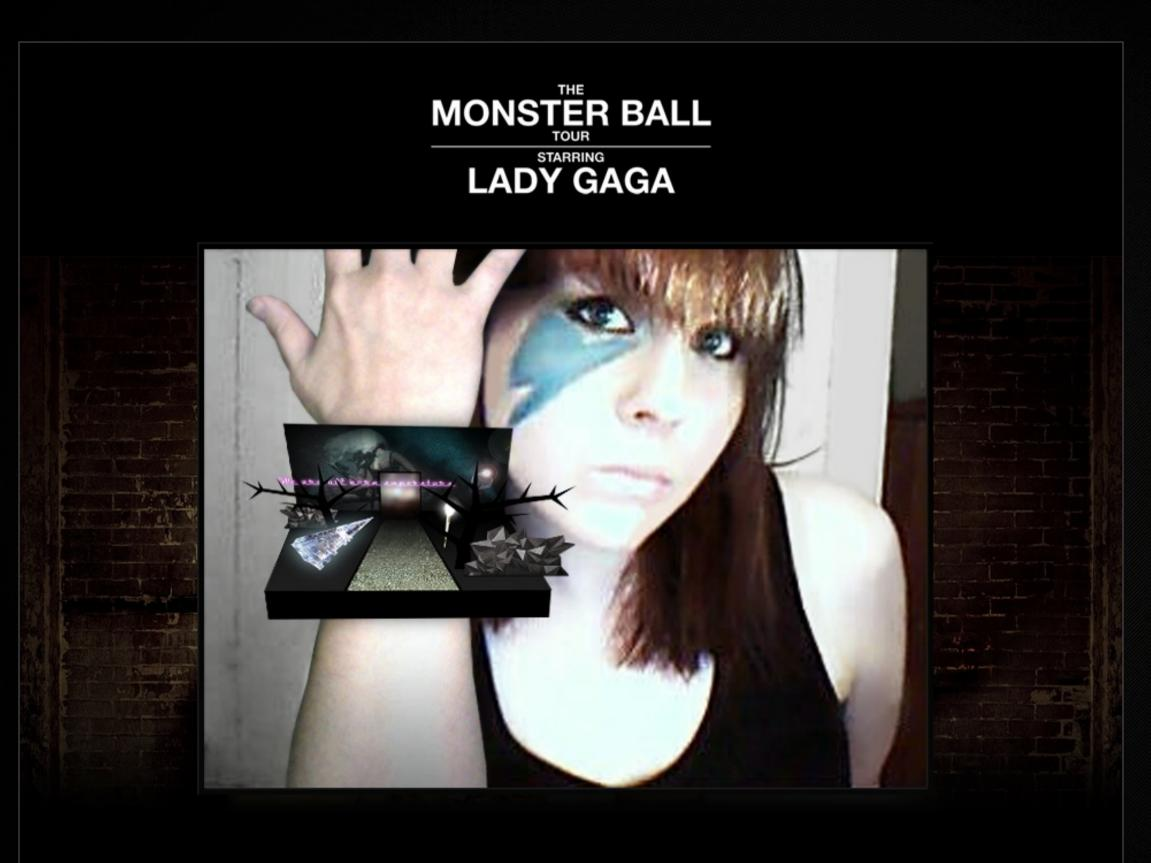


6

Thursday, February 3, 2011

Wristband Recognition

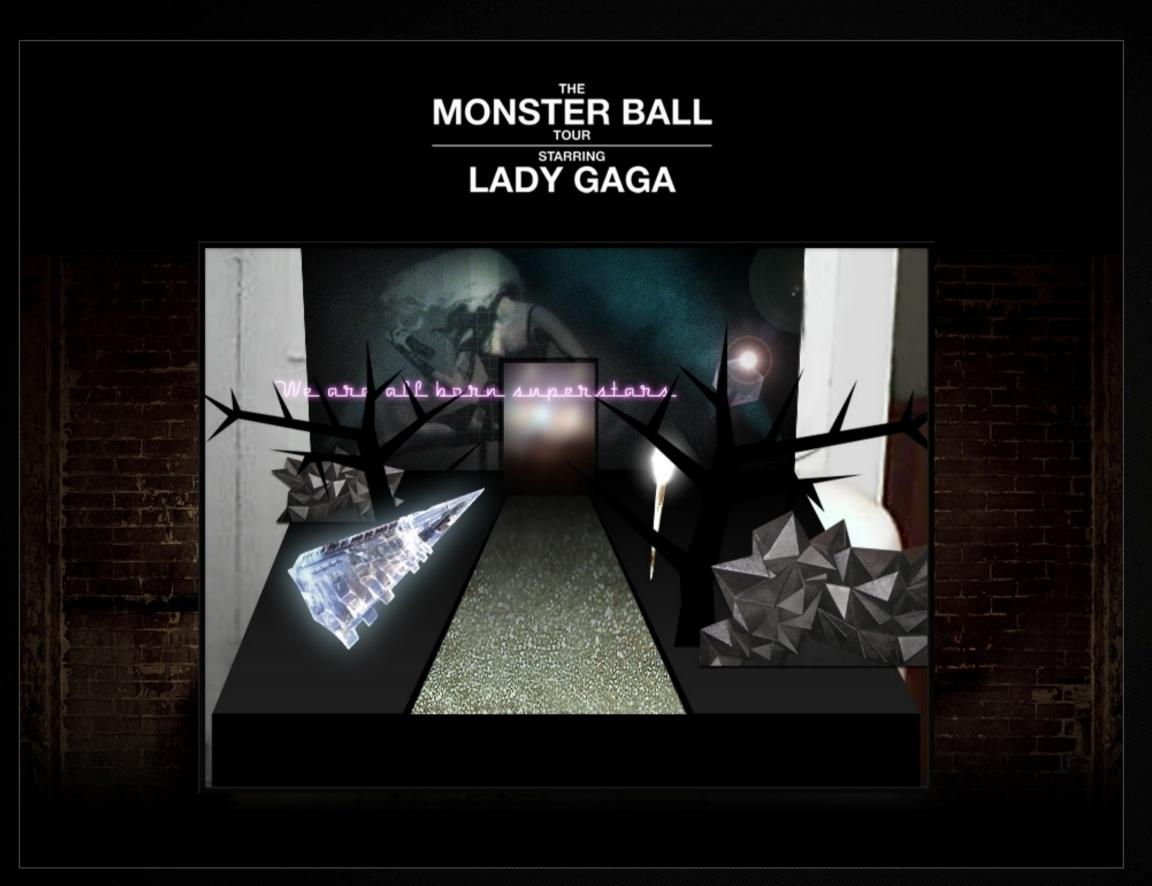
The user will be instructed to point the Wristband Pass at her webcam.



Thursday, February 3, 2011

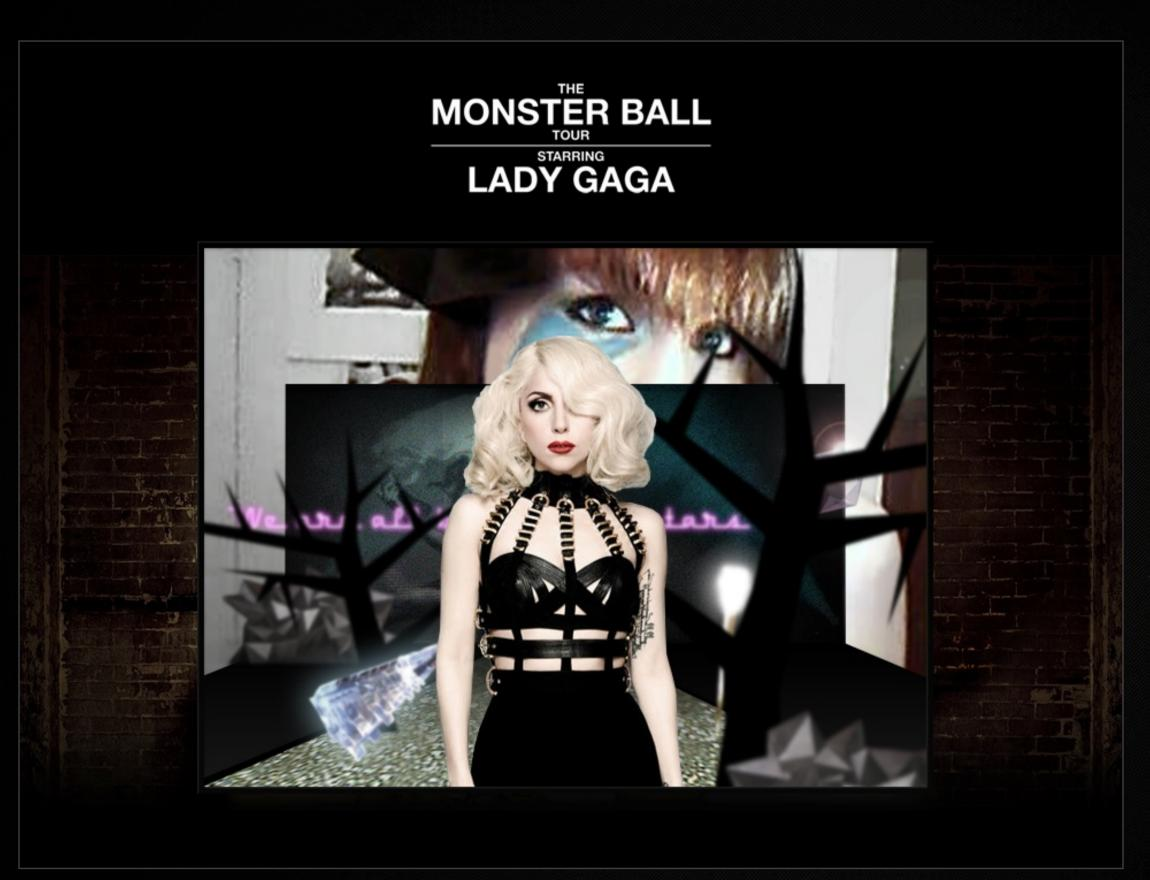
The Experience Begins

When the marker has been recognized, the augmented reality experience begins.



Environment Unfolding

The scene continues to build, taking over the entire width of the user's webcam window.



Thursday, February 3, 2011

Lady Gaga Welcome

Once the environment has been built, Lady Gaga appears to welcome the user to the experience.

She will directly address the user and invite her to walk down "Glitter Way" with her.

As Gaga turns around, the user assumes her POV and becomes Gaga, walking down the pathway.



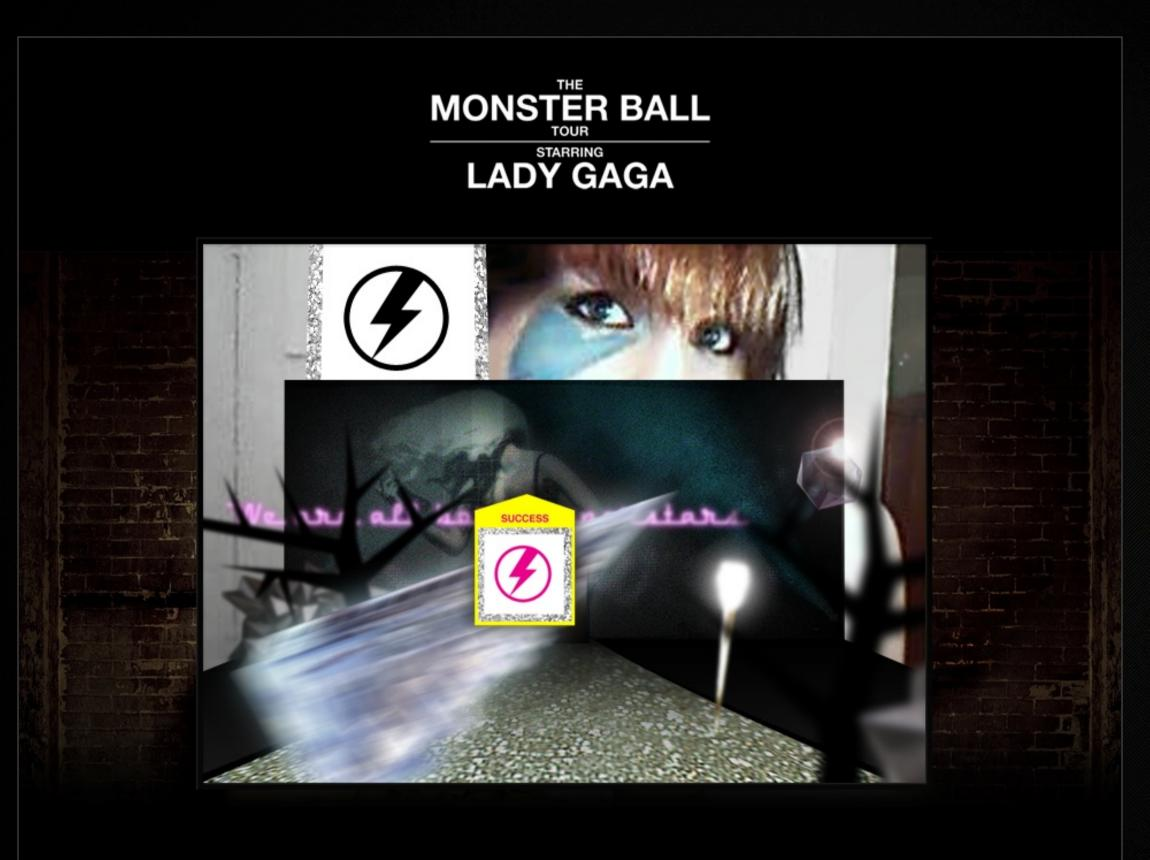


Thursday, February 3, 2011

Unlocking Exclusive Content Pieces

We will have a total of four pieces of exclusive content. Three of the smaller pieces will be located along the pathway, unlocked by individual objects. The fourth will be an exclusive video from Lady Gaga, located at the end of the experience.

For each of the three smaller pieces there will be a prompt for the user to show her wristband marker.



Thursday, February 3, 2011

Unlocking Exclusive Content Pieces

Once the marker has been recognized, the content piece becomes unlocked and available. The user will see a success message to know that she has done things correctly.



The Grand Finale

At the conclusion of the experience, the fourth piece of content becomes available. It will be an exclusive video from Lady Gaga.

it's gonna be awesome.™

